Rhythmic Bingo for the Music Class

Playing suggestion: To play:

- 1. Hand out laminated bingo cards with 9 x 4 beat rhythmic patterns on it and a whiteboard marker or 9 tokens to each student.
- 2. Teacher or a student claps a rhythm from the master sheet (which is then crossed off)
- 3. Students clap it back (no rhythm names).
- 4. Students mark (with whiteboard marker or playing token) the rhythm off if on their sheet.
- 5. Class clap rhythm again with rhythm names as teacher or student writes on the board to check.

To win BINGO a student must have any three across, down, or diagonally or for the longer version – all the rhythms - like regular BINGO.

Examples of other types of music Bingo

- 1. Rhythm bingo. Rhythm or rhythmic pattern recognition.
- 2. Melody bingo. Melodic pattern recognition.
- 3. Other: Lines and spaces, music symbols, music styles etc


		, , ,
}] }]
]	J J 3 }	J J }
		, ,
}		¿
J] }]	


		1 1 1 2 1
\$		J
3	}	
	J J J }	,
;		}
1		


	, ,	<u> </u>
\$ \$ J J		*
}] }]		
	J	, , , , , , , , , , , , , , , , , , ,
\$ \$ \		
	, , ,	; , ,


	}	, , ,
7	\$	
	J }	
 }	*	


	}	
		}
?		
	, , , , , , , , , ,	J
	*	
\$ \$ \		


























}	
]] }	
] }]	
<u> </u>	J
J }]	_
]] } }
] }	J } }
	;] ;]
, ; ,	}
	}
, , , , , , , , , , , , , , , , , , ,	;]] ;
}	; ;]]